Hackney Performer Service Body



Circuit Breaker

ES-2000: EVERYTHING YOU NEED IN ONE PLACE With the Hackney ES-2000 service body's enormous capacity and the "everything-at-your-fingertips" shelving systems, you'll save time and break the circuit of trips to the supply shop. Take everything you need to the job every time with the only complete system designed and built with the electrical contractor in mind. Sturdy trays hold parts and supplies. Expensive ladders lock away safe and sure, plus there's plenty of room for power tools, drop cords and more. The ES-2000 makes your electrical business a more efficient, more profitable business. **Call today: 1-800-763-0700**

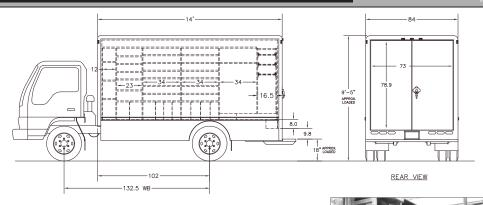
FACTS

➤ Stand-up headroom (75")

- ➤ Three interior dome lights
- ► Full width doors swing out continuous stainless hinges
- > Spring rod door retainers to hold doors 90 degrees out
- ➤ Heavy-duty deadbolt lock assembly with deluxe handle and push cylinder
- ➤ Racks hold four stepladders plus a 24-foot extension ladder

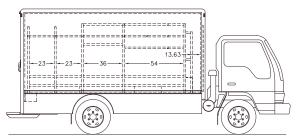
- ➤ Adjustable shelves on vertical tracks for parts and equipment
- ➤ Subdivided parts trays for inventory
- ➤ Wire spool holders, floor level roll wire racks, fluorescent tube holders, conduit and ground rod storage and floor mat storage
- ➤ Vertical tool rack for tools with long handles
- ➤ Technician's toolbox storage area
- ➤ Perforated tool hanging panel








ES-2000 Rear view







ES-2000 Driver's side shelving

ES-2000 Curb side shelving

Dimensions

Width 84"
Length 14'
Headroom 75"
Height from ground approximately
9'4" diesel / 9'6" gas (loaded)
Tilt cab gas or diesel (132" WB 111"CA)
GVWR 12,000 lbs. to 14,500 lbs.

Standard Equipment

Roof

Double wall sheet aluminum w/insulation

Aluminum interlocking panels with safety tread

Drop floor in rear for walk-in access

Interior

Double wall front, rear doors, and rear side panels

Rear

Aluminum step type bumper with open safety grating - approximately 18" above ground Aluminum diamond plate scuff panel above bumper

Mud flaps

Rear Door

Full width double swing-out – continuous stainless steel hinges

78.9"H x 73"W –double wall aluminum HD deadbolt lock assembly with deluxe handle and push cylinder

Spring rod door retainers to hold doors 90 degrees out

Interior Shelves

All aluminum infinitely adjustable/removable on vertical tracks

Interior Shelves, continued

CS –25" depth; DS 18" depth; aisle width 37" Curb Side: Ladder storage for 24" extension plus 12', 8' 6', and 4' step ladders

Drivers Side: Wire storage–spool rack for 8-12 rolls, vertical dividers for 10 rolls wire/cable

Bin Storage - Adjustable shelves for more than 50 plastic parts trays

Miscellaneous Self Storage - 20 lineal feet, tool panel, mat rack, space for tool cabinet, tools, drop cords, safety equipment, supplies, quick access items

Interior Lights

3 clear overhead dome lights with switch at rear and cab master

Paint

One color- white to match cab

Chassis Alteration and Body Mounting

Drop frame behind rear axle for lower rear entrance

Optional Equipment

Fluorescent Dome Lights (in lieu of three round)
Three double tube lights - 18"L 30 watt

Translucent Roof

Two Salem Roof Vents

4" x 9" two-way open and close Back-up Alarm (if not included with chassis) Door Ajar Alarm / Pilot Light D.O.T. Safety Kit

Includes 2.5# FE, triangle warning, flashlight

8" Eyeball Rearview Mirror

Located upper rear corner drivers side Rear View Video Camera (5" B&W monitor) High Security Exterior Hockey Puck Style Door Lock (in addition to standard lock)

Plastic Storage Trays for ES Interior Layout

Set of 66 trays including dividers, label holders

- 8 3.5"H x 11"W x 16"L with 8 large and 36 small dividers
- 47 5"H x 11"W x 16"L with 72 large and 120 small dividers
- 4 8"H x 11"W x 16"L with 4 large and 4 small dividers
- 7 8"H x 17"W x 22"L with 3 large and 12 small dividers

Class III Receiver Hitch (with wiring)

Seven-prong plug and draw bar. Ball not included.

Pull Out Ramp Under Floor

9'6" L x 24.5" W (inside) with access door in stepwell

Pipe Compartment Under Floor

5" H x 27"W x 124"L (in lieu of ramp)

Skirt Storage Compartment

Inside dimensions 11.75"H x 15.25"D x 29.75"W (8" x 26" door opening)

Box of 24 Assorted Brackets for Hanging Tools on Rear Doors

Hang tools such as wrenches, brooms, dust pans, shovels, hammers, tube benders, cutters, etc.

Stainless Steel Wheel Covers

for Cab Over Chassis

16" wheels 19.5" wheels

Paint Body or Cab Solid Color Other Than White Custom Paint Design Body or Cab Decals and Graphics Application

Price upon request